

Actuaries' Role in National Economy

- Healthcare

Ehab Al Atassi

Executive Director, National Casemix Center of Excellence





KSA - Current healthcare system landscape



	Ben	efic	ciary	Ty	pe
--	-----	------	-------	-----------	----

No. of beneficiaries

Regulator

Payer/(s)

Provider(s)

Benefit coverage

Market size (SAR bn)

% of 2022 TGE⁵ (total govt expenditure)

Market size (% of 2022 GDP6)

Private Sector

- Private sector employees and their dependents (compulsory)
- Retail sector (non-compulsory)

11.8 million¹

- Council of Health Insurance (CHI)
 - Saudi Central Bank (SAMA)

Private insurance companies

Private and public hospitals

Minimum coverage mandated by CHI

31.8³

NA

0.7%

Public Sector

- · Saudis and their dependents
- · Expats working in the public sector
- Those not covered by other healthcare systems, programs, or services

~24.2 million²

Ministry of Health (MoH)

No defined benefit coverage

198⁴

17.5%

4.8%

¹ As at May 2023 (Source: Council of Health Insurance)

^{2.} World Data Atlas, 2021; Includes Saudi citizens with private health insurance coverage

^{3 2022} Gross Written Premium for Health Insurance (Source: SAMA)

⁴ FY 2022 Estimated Health and Social Development Expenditure (https://www.my.gov.sa/wps/portal/snp/aboutksa/governmentBudget/!ut/p/z0/04_Sj9CPykssy0xPLMnMz0vMAfljo8zifT2dPQ38TQz9DUzDjA0CHV39TEy8XlwMzA30g1Pz9AuyHRUBPElqgQ!!/)
5 FY 2022 Estimated Government Expenditure = SAR 1,132 bn (https://www.my.gov.sa/wps/portal/snp/aboutksa/governmentBudget/!ut/p/z0/04_Sj9CPykssy0xPLMnMz0vMAfljo8zifT2dPQ38TQz9DUzDjA0CHV39TEy8XlwMzA30g1Pz9AuyHRUBPElqgQ!!/)
6 2022 KSA GDP= SAR 4,156 bn (https://www.stats.gov.sa/sites/default/files/GDP%20Q042022E 1.pdf)

Vision 2030

KSA Vision 2030





Vibrant Society

- Strength Islamic & national identity
- Offer a fulfilling & healthy life



Thriving economy

- Grow and diversify the economy
- Increase employment



Ambitious Nation

- Enhance government effectiveness
- Enable social responsibility

Vision Realization Programmes















Financial Sector



National Transformation





Privatization Program



Development and Logistics Program



Health Sector Transformation Program





Need for transformation







6%-8% pa

Source: Source: UN population projections, IHME, Internal analysis; Oliver Wyman MEP Health Reform Report, literature.



Elderly population to grow by 23% by 2030

Source: 2021 - General Authority of Statistics; 2030 https://ghdx.healthdata.org/record/ihme-data/global-population-forecasts-017-2100 (reference scenario)



Increasing burden of non-communicable diseases (NCDs)

Direct costs of NCDs -\$9.6 billion - 11% of the total health expenditure in 2019

https://openknowledge.worldbank.org/bitstream/handle/10986/36546/9781464817175.pdf ?sequence=2

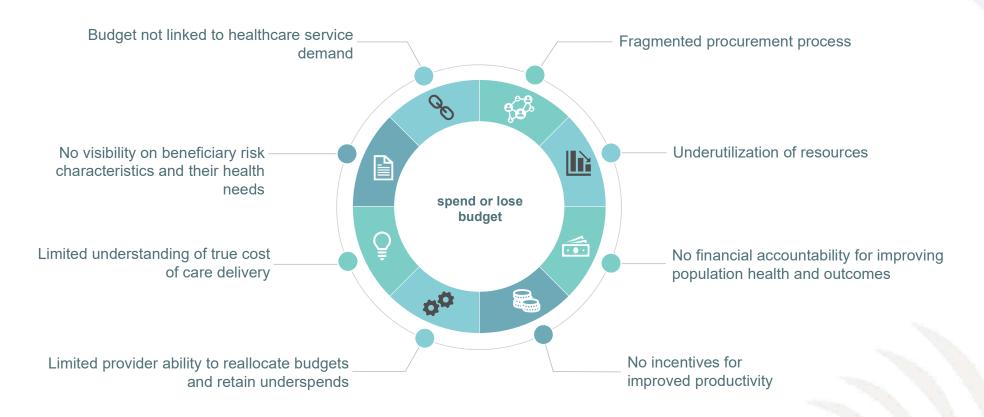
Non-exhaustive

The problem

Challenges with the current budgeting process!



Non-exhaustive

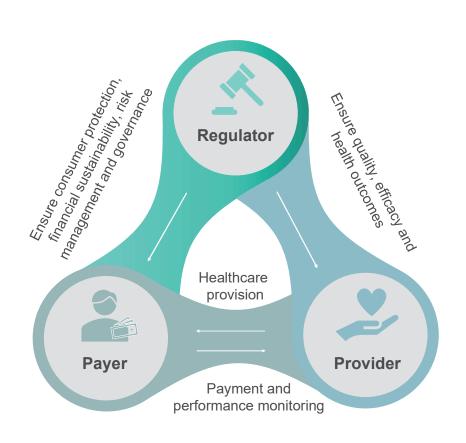


Healthcare transformation



Separation of healthcare tasks









New Model of Care

• Integrated beneficiary centric care delivery



Financing reforms

- Establishment of a national strategic purchaser
- Clear definition of benefit entitlements for the beneficiaries
- Use of value-based contracting to pay for population health outcomes, quality and efficiency



Provider Reforms

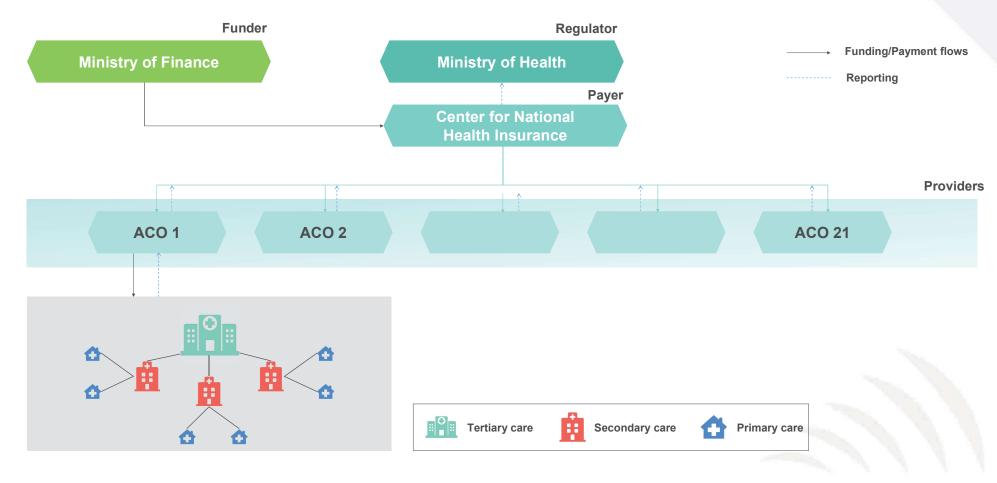
Provision of healthcare through accountable care organizations to:


- Deliver healthcare services and improve health outcomes within a defined budget
- · Manage population health
- Optimize care costs

Reforms underpinning the transformation

Simplified snapshot of the transformed system!

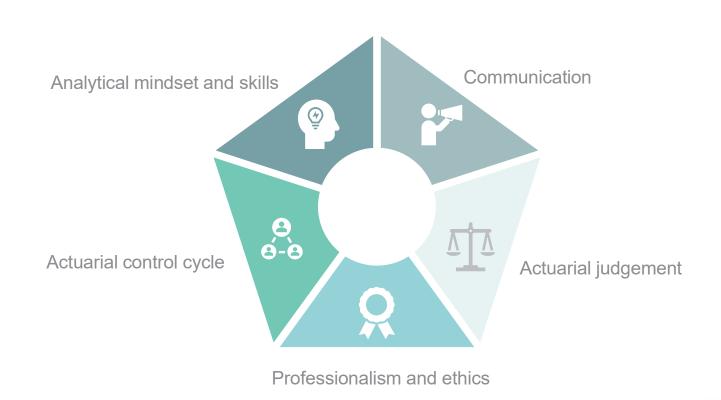






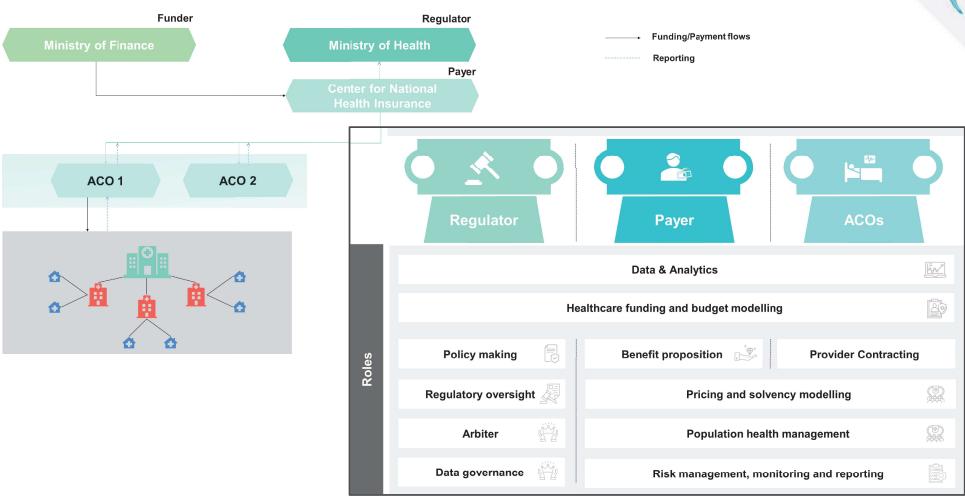
Key actuarial attributes for successful transformation!





Simplified snapshot of the transformed system!





THANK YOU!

ANY QUESTIONS?



